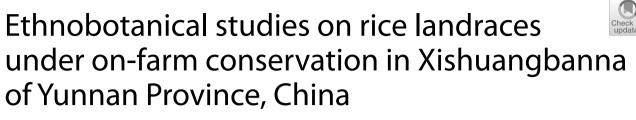
RESEARCH

Open Access



Fei Wang^{1,2,3,4†}, Tao Sun^{5†}, Shuai Yu⁵, Chunhui Liu⁶, Zhuo Cheng^{1,2}, Jianxin Xia^{1,2*} and Longzhi Han^{3,4*}

Abstract

Background A complex interaction and mutual influence exists among landscapes, cultures, and landraces, with rice culture being a typical embodiment of this relationship. The conservation of landraces operates alongside preserving traditional practices. The Xishuangbanna region stands out as a hub for the genetic diversity of landraces, boasting rich genetic resources. Despite the diverse rice resources in this region, a comprehensive and systematic study has not been undertaken.

Methods From October to November 2023, we collected rice landraces under the on-farm conservation in 18 townships including Menghai, Mengla and Jinghong in Xishuangbanna. Employing semi-structured interviews and various methods, we investigated factors influencing the preservation and loss of rice landraces in the region. Statistical analysis was applied to the agronomic traits of collected local rice, encompassing indica or japonica, glutinous or non-glutinous, grain shape, and hull color as second category traits. The second category included quantitative traits like thousand grain weight and grain length. Rice diversity among different regions, traits, and ethnic groups was assessed using the Shannon–Wiener index. Additionally, clustering analysis via the UPGMA method depicted the distribution characteristics of the resources.

Results A total of 70 rice landraces were collected in the Xishuangbanna region, each exhibiting distinct characteristics. Differences were observed across regions, trait, naming, and ethnic groups. Diversity analysis revealed that Mengla had the highest diversity, followed by Menghai, while Jinghong exhibited the lowest diversity. The second category of traits displayed broader diversity than the first, with the Dai people's glutinous rice showcasing greater diversity than other ethnic groups. Cluster analysis categorized the 70 samples into seven groups at a genetic distance of 1.15. Ethnobotanical interviews emphasized the rapid loss of rice landraces resources in Xishuangbanna, with indigenous ethnic cultures playing a vital role in the conservation of rice landraces. Dai traditions, in particular, played a crucial role in protecting glutinous rice resources, showcasing a mutual dependence between Dai culture and glutinous rice.

Conclusions The rich natural environment and diverse ethnic cultures in Xishuangbanna have given rise to various rice landraces. The Dai, primary cultivators of glutinous rice with higher diversity, intertwine their traditional ethnic

[†]Wang Fei and Sun Tao contributed equally to this work.

*Correspondence: Jianxin Xia jxxia@vip.sina.com Longzhi Han hanlongzhi@caas.cn Full list of author information is available at the end of the article



© The Author(s) 2024. **Open Access** This article is licensed under a Creative Commons Attribution 4.0 International License, which permits use, sharing, adaptation, distribution and reproduction in any medium or format, as long as you give appropriate credit to the original author(s) and the source, provide a link to the Creative Commons licence, and indicate if changes were made. The images or other third party material in this article are included in the article's Creative Commons licence, unless indicated otherwise in a credit line to the material. If material is not included in the article's Creative Commons licence and your intended use is not permitted by statutory regulation or exceeds the permitted use, you will need to obtain permission directly from the copyright holder. To view a copy of this licence, visit http://creativecommons.gr/licenses/by/4.0/. The Creative Commons Public Domain Dedication waiver (http://creativecommons.gr/licenses/by/4.0/. The Creative Commons Public Domain Dedication waiver (http://creativecommons.gr/licenses/by/4.

culture with the conservation of glutinous rice resources. At the same time, the preserving glutinous rice resources promotes the inheritance of Dai ethnic culture. However, rice landraces are facing the risk of loss. Hence, collecting and documenting rice landraces is crucial. Encourage local communities to sustain and expand their cultivation, promoting on-farm conservation. These measures contribute valuable germplasm and genes for rice breeding and serve as a means of cultural preservation.

Keywords Ethnic culture, Glutinous rice, On-farm conservation, Rice landraces, Xishuangbanna region

Background

Landscape, culture, and landraces exhibit complex interactions and mutual influence, constituting a specific region's unique social and cultural system, reflecting the close connection and mutual influence between humanity and the environment [1, 2]. Language is an important component of culture diversity [3]. Rice cultivation culture is a typical manifestation of the interaction and influence among landscape, culture, and landraces [4]. For example, the Manggarai region is a seasonally dry agroclimatic zone with high solar intensity and significant wind. With low rainfall, it mainly cultivates upland rice and has many unique traditional rituals associated with upland rice varieties. The breeding and domestication of these upland rice varieties conform to local cultural customs and environmental constraints [5].

The landscape is an essential foundation for the formation and development of indigenous cultures and landraces [6, 7]. Different landscape and climate conditions influence local residents' language, cuisine, customs, and religious beliefs, thus shaping unique regional cultures [8, 9]. For example, due to their long-term residence along the Dulong River with its abundant natural resources and isolated transportation, the Dulong people have developed a longstanding culture of wild edible plants, traditional hunting, and fishing [10, 11]. The geographical environment is critical in shaping the genetic structure of the population in forming landraces [12]. The formation of genetic landscapes of Juglans regia and J. sigillata in the Himalayan region is influenced by the geographical environment [13]. The formation of barley, wheat, and yak varieties in the Tibetan region is influenced by the plateau climate of the area [14, 15].

The breeding and domestication of landraces aim to adapt to the local environment and meet specific cultural needs, including plants, animals, and microorganisms [16, 17]. It differs from general cultivars or standardized breeds in that it exhibits distinct regional characteristics and interacts with local cultures [18, 19]. For example, in South Kalimantan, the cultivation of Bayar rice in tidal swamp rice fields [20]. Bovine yak is a unique breed adapted to the high-altitude environment that Tibetan people have domesticated in the Qinghai-Tibet Plateau region [21]. The diversity of landraces also promotes the biodiversity of landscape and cultural diversity. There is a significant connection between the conservation of local variety diversity and cultural preservation. The loss of specific variety rituals or formulations serves as an early warning sign of variety loss; likewise, the loss of local varieties can also lead to the loss of traditional practices. For example, as traditional knowledge among the Yi people in Liangshan, China gradually diminishes, their staple crop, buckwheat, as a local variety, is also disappearing concurrently. The loss of this local variety signifies a reduction in agricultural heritage and the gradual erosion of traditional Yi culture [22]. Despite conservation efforts, local crop varieties confront grave peril globally [23–25].

The preservation of local varieties primarily entails on-site and off-site conservation. Off-site conservation, synonymous with ex situ conservation, which has been shown to diminish the genetic diversity of farmer rice varieties, potentially compromising their adaptability to new ecological niches [26]. Moreover, gene bankpreserved seeds lack comprehensiveness. An evaluation of 25 major crops, including rice, barley, legumes, and fruits, collected for inclusion in gene banks revealed significant disparities among them, with rice at 60%, indicating that 40% of rice landraces remain unrepresented in gene banks [27]. In contrast, on-site conservation represents a dynamic safeguarding approach. This method exposes crops to the agricultural milieu, where they encounter threats such as pests and environmental stresses. While posing risks, on-site conservation fosters crop evolution and effectively sustains the genetic diversity of desirable agronomic traits in crops [28].

Farmers conserve landraces by continuing to cultivate and manage multiple crop populations within agricultural ecosystems, representing a process of coselection by humans and nature [29]. This approach preserves the natural mutation and evolutionary diversity of crop resources amidst environmental changes and encompasses human selection and management. Ethnic customs and traditional practices play a pivotal role in safeguarding crop landraces and enhancing genetic diversit [30, 31]. As a staple food crop with a lengthy cultivation history, on-farm in situ conservation has yielded many rice landraces. By the conclusion of 2022, the National Crop Germplasm Bank had conserved over 100,000 rice landraces, with two-thirds comprising landraces (provided by the National Crop Germplasm Bank). The southwestern regions of China, including Guizhou, Yunnan, and Guangxi, represent the world's largest centers for rice genetic diversity and high-quality germplasm. A comparison of diversity between the same varieties stored in the National Gene Bank in 1980 and those collected from farmers in 2014, utilizing SSR analysis, revealed that farmer varieties exhibit more allele genes and higher genetic diversity. This suggests that on-farm conservation effectively fosters allelic variation and genetic diversity in rice landraces [32]. Kam Sweet Rice (KSR) is a unique rice variety bred and domesticated by the Dong ethnic group in China through their agricultural practices and cultural customs. Despite the continual replacement of rice landraces by new breeds, KSR remains the predominant cultivated variety among the Dong people due to its integral role in traditional diets, festival culture, and religious practices, ensuring its ongoing preservation and cultivation [33]. The abundant genetic diversity of farmer varieties in Xishuangbanna is also influenced by local cultural factors [34]. For instance, research by Xu et al. found that factors such as the inability of new varieties to adapt to local habitats and the preservation of traditional practices are critical reasons for the diversity conservation of local rice, wheat, and corn varieties upheld by ethnic minority farmers [35]. However, there is currently no systematic research on the conservation factors of rice landraces in Xishuangbanna and their impact on the inheritance of ethnic cultures.

Rice (Oryza sativa L.) serves as a principal staple food, furnishing over 20% of the caloric intake for more than half of the world's population [36]. Southern China emerges as one of the primary hub of rice domestication. Yunnan, nestled in the southwest of China, emerges as the largest repository of genetic diversity of rice landraces and a bastion of superb genetic resources [37]. The Xishuangbanna Dai Autonomous Prefecture, nestled in the southwestern of Yunnan, serves as the epicenter for rice resource diversity and ethnic multiplicity in Yunnan, with diverse ethnic groups fostering a spectrum of rice resources, constituting approximately 20% of the province's total resources. The region, characterized by elevated temperatures and copious rainfall, hosts the Dai people alongside over ten other indigenous ethnic groups, such as Bulang, Yao, and Hani. Favorable climatic conditions, in tandem with ethnic cultures, underpin the genetic diversity, uniqueness, and irreplaceability of landraces. However, the existing array of landraces in the Xishuangbanna region and the factors influencing their loss and conservation remain unclear.

Glutinous rice, a sticky variant of cultivated rice, owes its characteristic to a high amylopectin content in the embryo starch (\geq 98%), presenting a milky white appearance in the endosperm [38]. Culturally significant across Asia and serving as a staple in East Asian diets, glutinous rice emerges as a predominant variety in Xishuangbanna. The Dai people, constituting 35% of the region's populace and serving as the primary ethnic group in Xishuangbanna, have played an indispensable role in preserving glutinous rice varieties. The Dai people in Xishuangbanna mainly inhabit river valleys and relatively flat terrain, where the water and temperature conditions are highly suitable for rice cultivation. From Sangmudi to the late 1990s, glutinous rice remained the main type of rice grain. Nonetheless, entering the twenty-first century, the tradition of glutinous rice as a staple food among the Dai has seen an irreversible decline due to multifaceted political, economic, and cultural influences [39]. During the Yunnan rice germplasm survey from 1978 to 1981, 123 glutinous rice varieties were cultivated locally, vet by 2007, only 22 varieties persisted [40]. However, despite this decline, the consumption of glutinous rice as a primary food source persists in some Dai villages, particularly among the elderly in their daily diets. Glutinous rice holds symbolic significance during significant festivals, life ceremonies, weddings, funerals, and housewarming events, serving as gifts and offerings that symbolize connections between individuals, communities, and the divine. Glutinous rice not only sustains material life but also embodies cultural symbolism within Dai communities [41]. Evidently, this trend undermines the preservation and safeguarding of rice varieties, diminishing the groundwork for glutinous rice breeding and rendering biodiversity conservation exceedingly fragile.

In this study, we selected 19 ethnic villages across one city and two counties in Xishuangbanna, collecting rice landraces preserved through on-farm conservation by local farmers. We recorded and compared the agronomic traits of different rice seeds, elucidating the diversity of rice landraces and their correlation with geographic location and ethnicity in the region. Focusing on glutinous rice as the primary research subject, we illuminated the present status of glutinous rice resource protection within the dietary, festival, religious sacrificial, and agricultural cultures of the Dai people. This study holds significant importance in better protecting and utilizing rice landraces in Xishuangbanna, advancing on-farm conservation efforts, thereby playing a crucial role in preserving ethnic cultures and customs.

Methods

Study site

Xishuangbanna, situated in the southwest of Yunnan Province, stands as one of the eight autonomous prefectures in Yunnan, comprising two counties and one city. Geographically, it occupies the northern periphery of the tropics, located south of the Tropic of Cancer (between 21° 10' to 22° 40' N, and 99° 55' to 101° 50' E), sharing borders with Puer City to the northeast, Laos to the southeast, and Myanmar to the southwest [42]. Xishuangbanna experiences a warm and humid climate yearround, lacking distinct seasons but instead characterized by a dry and wet season. The average annual temperature in Xishuangbanna hovers around 21 °C, with annual rainfall ranging from 1136 to 1513 mm. Elevations vary from 477 to 2429 m. With ample water resources and efficient irrigation, the region boasts geographical and climatic conditions conducive to rice cultivation [43].

As of 2022, Xishuangbanna's permanent resident population stands at 1.308 million people, hosting 13 ethnic groups, including the Dai, Han, Hani, Yi, Lahu, Bulang, Jinuo, Yao, Miao, Hui, Wa, Zhuang, and Jingpo. The Dai people comprised 334,400 individuals, constituting 32.8% of the registered population.

Xishuangbanna cultivate various crops, including rice, corn, soybeans, and potatoes, among others, with rice

cultivation spanning 30% of the total cultivated area. Glutinous rice cultivation in Xishuangbanna boasts a lengthy history, which is particularly cherished by the Dai people. In 1964, the Dai community in Xishuangbanna cultivated glutinous rice in over 90% of all rice planting areas; however, the cultivation area has markedly declined over the past three decades. Statistics indicate that in 2014, the total rice planting area reached 9779 ha, with glutinous rice accounting for merely 286 ha, representing 3% of the total planting area [41].

Sample collection

Adhering to the principles of selecting ethnobotanical survey points based on ecological environment, cultural preservation completeness, external influence, and other pertinent factors [44], an ethnobotanical survey was undertaken from October to November 2023 across 18 townships spanning Menghai, Mengla, and Jinghong (Fig. 1). Prior to commencing the survey and collection activities, coordination took place with the Xishuangbanna Agricultural Science Research Institute to pinpoint villages with extensive cultivation of local varieties, designating these areas as potential survey sites. A total of 70 rice landraces were gathered during the survey. The identification process commenced with farmers recognizing the varieties, which were subsequently

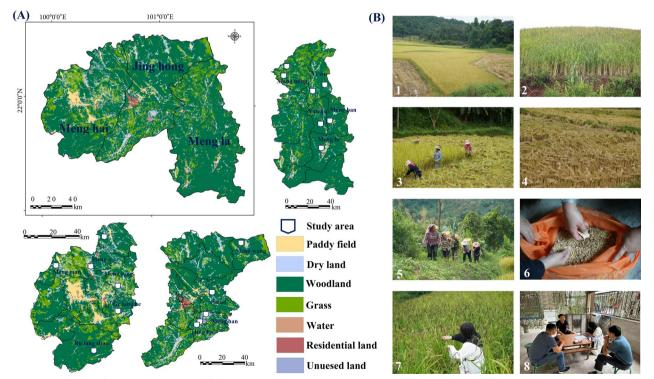


Fig. 1 Distribution of study locations (A) and field investigation images (B). B1: lowland rice; B2: upland rice; B3: local people harvest rice; B4: drying rice in the field; B5: the dried rice is carried out of the field B6: rice after threshing; B7: field sampling; B8: farm interview

validated by rice resource experts (Han Longzhi) at the National Crop Germplasm Bank before being preserved. The names of the gathered rice landraces and fundamental information regarding the survey locations, are detailed in Table 1.

Field survey and data collection

Interviews were conducted utilizing free listing, semistructured interviews, key informant interviews, and participatory observation [45]. The selected interviewees represented various ethnic groups, including Dai, Yao, Bulang, Hani, Yi, and Jinuo. During the survey, interviews were conducted with 120 respondents using the snowball sampling method. Among them, there were 67 males and 53 females, ranging in age from 18 to 76. Occupations included farming, salaried temporary work, trading, and student, with educational backgrounds including illiterate, primary school, middle school, high school or above. We first contacted personnel from the local agricultural research institute. Then, they contacted the village chiefs who still possess rice landraces in the Xishuangbanna region. Upon arrival at the collection site, we first interviewed the village chiefs. Subsequently, the village chiefs recommended other individuals from their villages who were knowledgeable about rice landraces and ethnic cultures. We then conducted interviews with them.

There were 27 key informants identified for this study. According to the purpose of this research, key informants included the director of the local agricultural research institute who has been engaged in agricultural management for nearly 20 years, village chiefs from various villages, indigenous people familiar with local ethnic cultures, and farmers with extensive experience in rice cultivation and management. Before the interviews, participants were informed of the project's purpose and their consent was obtained. Survey locations included farmers' homes, fields, and streets.

Each interviewee underwent a semi-structured interview covering the following topics: informati's information (gender, ethnicity, age, education, occupation), characteristics of landraces (local name, agronomic features, seed sources, altitude of rice cultivation, awn color and length, hull and grain color), utilization of landraces (utilization of rice in traditional practices including dietary, medicinal, agricultural, festival, and sacrificial), and the current status of landraces preservation (loss of landraces, reasons for loss, and local conservation policies). Detailed questions for each topic are listed in Table 2.

Before and after the field survey, we also conducted literature research by reviewing publicly available journals, papers, books, local chronicles, and unpublished local statistical data. This helped us understand Xishuangbanna's natural geographical conditions and the landraces' distribution and changes. Additionally, these sources provided information about the Dai ethnic group's dietary habits, festival activities, and other customs. This knowledge deepened my understanding of the current status of landraces and traditional practices in Xishuangbanna and the protection of these two aspects.

Agronomic trait statistics

Referring to the technical specifications outlined for rice germplasm resource identification by Han et al. in 2021 [46], the agronomic traits of seeds collected from the 70 landraces were observed, systematically recorded, and photographed [47]. The methods and standardization of recording these traits are elaborated in Table 2. A total of 12 traits were recorded, comprising eight first-class traits and four second-class traits. The first-class traits were qualitative and encompassed indica/japonica classification (T1), glutinous/non-glutinous distinction (T2), lowland/upland preference (T3), grain shape (T4), hull color (T5), presence of a hemp shell (T6), awn presence (T7), and brown rice color (T8). Conversely, the second-class traits were quantitative, including 1000-grain weight (T9), grain length (T10), grain width (T11), and lengthwidth ratio (T12) (Table 3).

Upon assigning values and standardizing the 12 agronomic traits, a rigorous statistical analysis was conducted using SPSS 20.0, encompassing mean (\overline{X}) , standard deviation (δ) , range, maximum value, minimum value, and coefficient of variation. Following Li et al.'s methodology, the quantitative traits of all materials were quantified based on the mean and standard deviation, categorized into ten levels. These levels span from Level 1 ($<\overline{X} - 2\delta$) to Level 10 ($\geq \overline{X} + 2\delta$), with an interval of 0.5 δ between each level [44]. The number of resources for each feature distribution of the first-class traits and the number of resources for each level of the second-class traits were statistically analyzed. The Shannon–Wiener diversity index (H') was calculated for each of the 12 traits, using the formula as follows:

$$H' = \sum_{i=1}^{S} P_i \ln P_i$$

where P_i represents the percentage of resources in the i level of a trait to the total number of resources, ln denotes a natural logarithm, and S is the total number of resources.

Cluster analysis of landraces

The correlation among the 12 traits was computed utilizing the Pearson method within the psych package of R (v4.1.3) [48]. Subsequently, for pairs of traits demonstrating significant correlation (p < 0.05), one of the correlated traits was judiciously chosen for elimination. With

f landraces collected
characteristics o
Basic information and
Table 1

nous Lowland Gain shape Hull color Hemp Am Juliand Juliand Shall Shall Am Julit Lowland Oval shape Yellow No No Julit Lowland Oval shape Yellow No No Julit Lowland Oval shape Yellow No No Julit Upland Oval shape Yellow No No Julit Upland Oval shape Yellow No No Julit Upland Oval shape Purple No No	-		,	Township	Villago	I ongitude		Altitude/	(m)Nation		Glutinous/	Lowland/		e Hull colo	r Hemp	Brown	1000-	Grain	Grain	Length-
Koopming Mergial Kangning Manga Kangning Kangning <th< th=""><th>Sample number</th><th></th><th>County</th><th></th><th>VIIIdge</th><th>רטויאיי</th><th></th><th></th><th></th><th>-</th><th>Non- glutinous</th><th>Upland</th><th></th><th></th><th>shell</th><th></th><th>grain weight (g)</th><th>length (mm)</th><th></th><th></th></th<>	Sample number		County		VIIIdge	רטויאיי				-	Non- glutinous	Upland			shell		grain weight (g)	length (mm)		
Laooogli Mengia Xarapuire Manual Ma	-	Kongming- shangu	Mengla			101.19	22.09	1398	ž	Indica	Non-gluti- nous	Lowland	Oval shape			White	23.96	8.00	2.58	3.12
Xibiagu Meroja Xiaomia Xiaomia Xionia Constraine Vionia Constraine Vionia	2	Laowogu1	Mengla			101.19	22.09	1398	ĭ≍	Japonica			Oval shape		Yes	White	22.03	7.09	2.74	2.60
Danitorpoil Mergia Xiangming Zandming Xiangming Zandming Xiangming Zandming Xiangming Xiangming <thxiangming< th=""> Xiangming <thxian< td=""><td>ŝ</td><td>Xishagu</td><td>Mengla</td><td>Xiangming</td><td></td><td>101.23</td><td>22.18</td><td>1293</td><td>Dai</td><td>Japonica</td><td>Glutinous</td><td>Lowland</td><td>Oval shape</td><td></td><td>Yes</td><td>White</td><td>22.81</td><td>6.75</td><td>2.89</td><td>2.34</td></thxian<></thxiangming<>	ŝ	Xishagu	Mengla	Xiangming		101.23	22.18	1293	Dai	Japonica	Glutinous	Lowland	Oval shape		Yes	White	22.81	6.75	2.89	2.34
Shoupeng(uni)/Mengia Wun Mania 101.47 21.98 12.4 Dail Indici Coulstands Keistand Noite N	4	Dianlong201	Mengla			101.23	22.18	1293	Dai	Indica	Glutinous	Lowland	Oval shape		No	White	24.52	7.34	2.95	2.50
Shoupeng(uar)Merrols Wu Main 10.47 21.88 12.44 Data Indication Consistance Referencion <	5	Shoupeng(yir.	ig) Mengla	Yiwu	Manla	101.47	21.98	1274	Dai	Indica	Glutinous	Lowland	Oval shape	-	No	White	25.86	8.37	2.58	3.26
HelkenuoMarejaYwuMarkei101.602.0331187YaoAppontsOutinous<	9	Shoupeng(ru:	an)Mengla	Yiwu	Manla	101.47	21.98	1274	Dai	Indica	Glutinous	Lowland	Oval shape	-	No	White	25.57	8.58	2.62	3.28
JangmengMenglaYuuAhele101.6022031187YaoJaponicaNorr-gutiUplandOval shapeReddishYesNorZinuoMenglaYwuMahel101.6022031187YaoJaponicaGutinousUplandOval shapeReddishNoYesZinuoMenglaYwuMahel101.6022031187YaoJaponicaGutinousUplandOval shapeReddishNoYesMahel2MenglaYwuMahel101.6022031187YaoJaponicaGutinousUplandOval shapeReddishNoYesNoMahel3MenglaYwuMahel101.6022031187YaoJaponicaGutinousUplandOval shapeReddishYesNoMahel3MenglaYwuMahel101.6022031187YaoJaponicaNor-gutiUplandOval shapeReddishYesNoMahel3MenglaYwuMahel101.6022031187YaoJaponicaNor-gutiUplandOval shapeReddishYesNoMahel3MenglaYwuMahel101.6022031187YaoJaponicaNor-gutiUplandOval shapeReddishYesNoMahel3WenglaYwuMenglaYao2031187YaoJaponicaNor-gutiUplandUplandYaoNoNoJagu	~	Heikenuo	Mengla		Mahei	101.60	22.03	1187	Yao	Japonica	Glutinous	Upland	Oval shape		No	White	32.91	9.40	3.55	2.68
ZinucMenglaYwuMahei101.602.031187YaoJaponicaGutinousUplandOval shapePurpleNoNoMaheilMenglaYwuMahei101.602.031187YaoJaponicaGutinousUplandOval shapeReddshNoNoMaheilMenglaYwuMahei101.602.031187YaoJaponicaGutinousUplandOval shapeReddshNoNoMakianguMenglaYwuMahei101.602.031187YaoJaponicaGutinousUplandOval shapeReddshNoNoMakianguMenglaYwuMahei101.602.031187YaoJaponicaNon-guti-UplandOval shapeReddshNoNoJizguMenglaYwuMahei101.602.031187YaoJaponicaNon-guti-UplandOval shapeReddshNoNoJizguMenglaYwuMahei101.602.031187YaoJaponicaNon-guti-UplandOval shapeReddshNoNoJizguMenglaYwuMahei101.602.031187YaoJaponicaNon-guti-UplandOval shapeReddshNoNoJizguWenglaYwuNon-guti-UplandOval shapeFutonNoNoNoNoNoNoJizguWenglaYaoNoNo<	Ø	Shangmengu		Yiwu	Mahei	101.60	22.03	1187	Yao	Japonica		Upland	Oval shape		Yes	White	31.09	8.58	3.38	2.56
MaheilMengiaYwuMahei101.602.2031187YaoJaponicaGutinousUplandOval shapeRedishNoNoMahei2WwuWahei101.602.031187YaoJaponicaGutinousUplandOval shapeFedishNoNoMaxianguMengiaYwuWahei101.602.031187YaoJaponicaGutinousUplandOval shapeFedishYaoNoMaxianguMengiaYwuWahei101.602.2031187YaoJaponicaNor-glutiUplandOval shapeFedishYaoNoJizguMengiaYwuWahei101.602.2031187YaoJaponicaNor-glutiUplandOval shapeFedishYaoNoJizguMengiaYwuWahei101.602.2031187YaoJaponicaNor-glutiUplandOval shapeFedishYaoNoJizguMengiaYwuWahei101.602.172779YaoJaponicaIon-glutiLowindTiploYaoNoJizguMengiaYwuYaouJaponicaMor-glutiLowindTiploYaoNoNoNoNoJizguWengiaYaouJaponicaJaponicaJaponicaJon-glutiLowindTiploYaoNoNoNoJizguWengiaYaouJonNoNoNoNoNoNo </td <td>6</td> <td>Zinuo</td> <td>Mengla</td> <td></td> <td>Mahei</td> <td>101.60</td> <td>22.03</td> <td>1187</td> <td>Yao</td> <td>Indica</td> <td></td> <td>Upland</td> <td>Oval shape</td> <td></td> <td>No</td> <td>Purple</td> <td>18.63</td> <td>8.85</td> <td>3.13</td> <td>2.84</td>	6	Zinuo	Mengla		Mahei	101.60	22.03	1187	Yao	Indica		Upland	Oval shape		No	Purple	18.63	8.85	3.13	2.84
Maheil Meneil Yivu Mahei 101.60 2.03 1187 Yao Japonica Gual shape Kelow No No No Maxiangu Mengla Yivu Mahei 101.60 2.203 1187 Yao Japonica Non-gluti- Upland Cval shape Redish Yes No Makiangu Mengla Yivu Mahei 101.60 2.203 1187 Yao Japonica Non-gluti- Upland Cval shape Redish Yes No Jizgu Mengla Yivu Mahei 101.60 2.203 1187 Yao Japonica Non-gluti- Upland Cval shape Redish Yes No Jizgu Mengla Yivu Mahei 101.60 2.203 1187 Yao Japonica Non-gluti- Upland Cval shape Relish Yes No Jizgu Mengla Yivu Julica Gutinous Londind Nori shape Relish	10	Mahei1	Mengla		Mahei	101.60	22.03	1187	Yao	Japonica		Upland	Oval shape		No	White	25.10	9.48	3.58	2.66
MaxianguMeanialYwuMahei101:602.031187YaoJaponicaNon-gutiUplandOusl shapeRedishYesNonMahei3YwuMahei101:602.031187YaoJaponicaNon-gutiUplandOval shapeRedishYesNonJizguMenglaYwuMahei101:602.031187YaoJaponicaNon-gutiUplandOval shapeRedishYesNonJizguMenglaYwuMahei101:602.031187YaoJaponicaNon-gutiUplandOval shapeRedishYesNonLaowogu2MenglaYwuName101:5421.72779YaoIndicaNon-gutiLowlandThin longYeluwNoNonSharen1MenglaYaoquSharen3Nenglut101:5421.72779YaoIndicaNon-gutiLowlandThin longYeluwNoNoSharen2MenglaYaoquSharen3Nenglut101:5421.72779YaoIndicaNon-gutiLowlandThin longYeluwNoNoSharen3MenglaYaoquSharen3Nenglut101:5421.72779YaoIndicaNon-gutiLowlandThin longYeluwNoNoSharen3MenglaYaoquSharen3Nenglut101:5421.72779YaoIndicaNon-gutiLowlandThin longYel	11	Mahei2	Mengla		Mahei	101.60	22.03	1187	Yao	Japonica		Upland	Oval shape		No	White	26.29	8.02	3.25	2.48
Mahei3MenglaYivuMahei101.6022.031187YaoJaponicaNon-glutiUplandOvalshapeReddishYevNoJizjguMenglaYivuMahei101.6022.031187YaoJaponicaNon-glutiUplandOvalshapeReddishYevNoLaowogu2MenglaYaouNane101.5421.72779YaoIndicaGutinousLowlandThin longYelowNoSharen1MenglaYaouSharen101.5421.72779YaoIndicaNon-glutiLowlandThin longYelowNoSharen1MenglaYaouSharen101.5421.72779YaoIndicaNon-glutiLowlandThin longYelowNoSharen2MenglaYaouIndicaNon-glutiLowlandThin longYelowNoNoSharen3MenglaYaouIndicaNon-glutiLowlandThin longYelowNoNoSharen3MenglaYaouIndicaNon-glutiLowlandThin longYelowNoNoSharen3MenglaYaouIndicaNon-glutiLowlandThin longYelowNoNoSharen3MenglaYaouIndicaNon-glutiLowlandThin longYelowNoNoSharen3MenglaYaouIndicaNon-glutiLowlandThin longYelowNoNoSha	12	Maxiangu	Mengla	Yiwu	Mahei	101.60	22.03	1187	Yao	Japonica		Upland	Oval shape		Yes	White	31.29	8.76	3.37	2.61
JiziguMenglaYwuMahei101.602.2.0311.87YaoJaponicaNon-glutiUplandOul shapeYellowNoNoLaowogu2MenglaYaoquSharen101.5421.72779YaoIndicaGlutinousLowlandThin longYellowNoSharen1MenglaYaoquSharen1Non-glutiLowlandThin longYellowNoNoSharen2MenglaYaoquSharen1101.5421.72779YaoIndicaNon-glutiLowlandThin longYellowNoSharen2MenglaYaoquSharen1Non-glutiLowlandThin longYellowNoNoSharen3MenglaYaoquSharen3Non-glutiLowlandThin longYellowNoNoSharen3MenglaYaoquSharen3Non-glutiLowlandThin longYellowNoNoSharen3MenglaYaoquSharen3Non-glutiLowlandThin longYellowNoNoSharen3MenglaYaoquSharen3Non-glutiLowlandThin longYellowNoNoSharen3MenglaYaoquSharen3Non-glutiLowlandThin longYellowNoNoSharen3MenglaYaoquSharen3Non-glutiLowlandLowlandSharen3NoNoSharen4MenglaYaoquSharen3NoNoNoNo	13	Mahei3	Mengla		Mahei	101.60	22.03	1187	Yao	Japonica		Upland	Oval shape		Yes	White	29.11	8.43	3.19	2.65
Laowogu2MenglaYaoquIndicaIndicaIndinousInhi longYellowNoSharen1WenglaYaoquSharen1WenglaYaoqu101542172779YaoIndicaNon-glutiLowlandThin longYellowNoSharen2MenglaYaoquSharen3Non-glutiLowlandThin longYellowNoNoSharen3MenglaYaoquSharen3Non-glutiLowlandThin longYellowNoNoSharen3MenglaYaoquSharen3Non-glutiLowlandThin longYellowNoNoSharen3MenglaYaoquSharen3Non-glutiLowlandThin longYellowNoNoSharen3MenglaYaoquSharen3Non-glutiLowlandThin longYellowNoNoSharen4MenglaYaoquSharen3Non-glutiLowlandThin longYellowNoNoSharen4MenglaYaoquSharen3Non-glutiLowlandCultinousLowlandYellowNoSharen4MenglaYaoquSharen3Non-glutiLowlandCultinousLowlandYellowNoSharen4MenglaYaoquNon-glutiLowlandCultinousLowlandYellowNoNoSharen4MenglaYaoquNoNoNoNoNoNoNoNoSharen4MenglaYaoquNoNo	14	Jizigu	Mengla		Mahei	101.60	22.03	1187	Yao	Japonica		Upland	Oval shape		No	White	27.49	8.11	3.26	2.50
Sharen1MenglaYaoquSharen101.5421.72779YaoIndicaNon-gluti-LowlandThin longYellowNoNoSharen2MenglaYaoquSharen101.5421.72779YaoIndicaNon-gluti-LowlandThin longYellowNoSharen3MenglaYaoquSharen101.5421.72779YaoIndicaNon-gluti-LowlandThin longYellowNoSharen3MenglaYaoquSharen101.5421.72779YaoIndicaNon-gluti-LowlandThin longYellowNoSharen4MenglaYaoquSharen101.5421.72779YaoIndicaNon-gluti-LowlandThin longYellowNoSharen4MenglaYaoquSharen101.5421.72779YaoIndicaMongluti-LowlandThin longYellowNoSharen5MenglaYaoqu101.5421.72779YaoIndicaGutinousLowlandOut shapeIife stemSharen5MenglaYaoqu101.5421.72779YaoIndicaNon-gluti-LowlandOut shapeYellowNoSharen5MenglaYaoqu101.5421.72779YaoIndicaNon-gluti-LowlandOut shapeYellowNoSharen5MenglaYaoqu101.5421.72779YaoIndicaNon-gluti- <td< td=""><td>15</td><td>Laowogu2</td><td>Mengla</td><td></td><td>Sharen</td><td>101.54</td><td>21.72</td><td>779</td><td>Yao</td><td>Indica</td><td>Glutinous</td><td>Lowland</td><td>Thin long shape</td><td>Yellow like stem</td><td>No</td><td>White</td><td>32.72</td><td>9.28</td><td>3.01</td><td>3.11</td></td<>	15	Laowogu2	Mengla		Sharen	101.54	21.72	779	Yao	Indica	Glutinous	Lowland	Thin long shape	Yellow like stem	No	White	32.72	9.28	3.01	3.11
Sharen2MenglaYaoquSharen101.5421.72779YaoIndicaNon-gluti-LowlandThin longYellowNoNoSharen3MenglaYaoquSharen101.5421.72779YaoIndicaNon-gluti-LowlandThin longYellowNoNoSharen4MenglaYaoquSharen101.5421.72779YaoIndicaNon-gluti-LowlandThin longYellowNoSharen4MenglaYaoquSharen101.5421.72779YaoIndicaGutinousLowlandOual shapeIike stemSharen5MenglaYaoquSharen101.5421.72779YaoIndicaGutinousLowlandOual shapeReisemSharen5MenglaYaoquSharen101.5421.72779YaoIndicaNon-gluti-LowlandOual shapeReisemSharen5MenglaYaoquSharen101.5421.72779YaoIndicaNon-gluti-LowlandThin longYellowNoSharen5MenglaYaoquSharen101.5421.72779YaoIndicaNon-gluti-LowlandThin longYellowNoSharen5MenglaYaoquNon-gluti-LowlandThin longYellowNoNoSharen5MenglaYaoquNon-gluti-LowlandThin longYellowNoNoSharen5Mengla<	16	Sharen 1	Mengla		Sharen	101.54	21.72	779	Yao	Indica		Lowland	Thin long shape	Yellow like stem	No	White	26.81	9.17	2.38	3.87
Sharen3 Mengla Yaoqu Sharen3 Non-gluti- Lowland Thin long Yellow No No Sharen4 Mengla Yaoqu Sharen 101.54 21.72 779 Yao Indica Glutinous Lowland Thin long Yellow No No Sharen4 Mengla Yaoqu Sharen 101.54 21.72 779 Yao Indica Glutinous Lowland Oual shape Yellow No No Sharen5 Mengla Yaoqu Sharen 101.54 21.72 779 Yao Indica Glutinous Lowland Oual shape Yellow No No Sharen5 Mengla Yaoqu Sharen 101.54 21.72 779 Yao Indica Non-gluti- Lowland Thin long Yellow No No Sharen5 Mengla Yaoqu Indica Non-gluti- Lowland Thin long Yellow No No	17	Sharen 2	Mengla		Sharen	101.54	21.72	779	Yao	Indica	Non-gluti- nous	Lowland	Thin long shape	Yellow like stem	No	White	26.13	8.85	2.49	3.59
Sharen4 Mengla Yaoqu Sharen 101.54 21.72 779 Yao Indica Glutinous Lowland Oval shape Yellow No No like stem Sharen5 Mengla Yaoqu Sharen 101.54 21.72 779 Yao Indica Non-gluti- Lowland Thin long Yellow No No nous shape like stem	18	Sharen 3	Mengla		Sharen	101.54	21.72	779	Yao	Indica	Non-gluti- nous	Lowland	Thin long shape	Yellow like stem	No	White	26.84	8.81	2.52	3.52
Sharen5 Mengla Yaoqu Sharen 101.54 21.72 779 Yao Indica Non-gluti- Lowland Thin.long Yellow No No nous share like stem	19	Sharen4	Mengla		Sharen	101.54	21.72	779	Yao	Indica	Glutinous	Lowland	Oval shape			White	35.87	9.58	3.03	3.19
	20	Sharen 5	Mengla		Sharen	101.54	21.72	677	Үао	Indica		Lowland	Thin long shape	Yellow like stem	No	White	25.50	8.44	2.57	3.30

Ψ
\Box
\subseteq
·=
E
$\overline{\Box}$
ŭ
\sim
\sim
~
e 1
·
U

Sample number	Names	County	County Township Village	Village	Longitude	Latitude	Altitude(Altitude(m)Nation	Indica/ Japonica	Glutinous/ Non- glutinous	Glutinous/ Lowland/ Non- Upland glutinous	Grain shape Hull color Hemp shell	e Hull colo		Awn B ri co	Brown 1000- rice grain color weigh (g)	¥	Grain Grain length width (mm) (mm)	in Length- th width n) ratio
21	Gaogu	Mengla	Yaoqu	Sharen	101.54	21.72	779	Yao	Indica	Non-gluti- nous	Lowland	Oval shape	Yellow like stem	^o Z	No	White 24.72	2 8.14	t 2.55	3.21
22	Shangmengu2 Mengla	Mengla	Yaoqu	Sharen	101.54	21.72	779	Yao	Japonica	Non-gluti- nous	Lowland	Oval shape	Reddish brown	No	No	White 31.03	3 8.50) 3.25	2.64
23	Miaojiugu	Mengla	Yaoqu	Sharen	101.54	21.72	779	Yao	Indica	Non-gluti- nous	Lowland	Oval shape	Yellow like stem	No	No	White 29.73	3 8.35	2.87	2.93
24	Xiongdigu	Mengla	Yaoqu	Sharen	101.54	21.72	779	Yao	Indica	Non-gluti- nous	Lowland	Oval shape	Yellow like stem	No	No	White 25.20	0 7.33	3 2.90	2.54
25	Mabagu	Mengla	Yaoqu	Sharen	101.54	21.72	779	Yao	Indica	Non-gluti- nous	Lowland	Thin long shape	Yellow like stem	No	No	White 26.20	0 8.65	2.64	3.36
26	Dianbanhong	Mengla	Yaoqu	Sharen	101.54	21.72	779	Yao	Indica	Non-gluti- nous	Lowland	Oval shape	Yellow	No	No	White 27.76	6 8.24	t 2.89	2.87
27	Gaogu	Mengla	Yiwu	Mannai	101.47	21.98	2439	Dai	Indica	Glutinous	Lowland	Oval shape	Yellow like stem	No	No	White 25.95	5 8.23	3 2.69	3.08
28	Gaoguzi	Mengla	Mengban	Mengban 101.64	n 101.64	21.73	2453	Dai	Japonica	Non-gluti- nous	Lowland	Oval shape	Yellow like stem	No	No	White 26.56	6 7.86	3.01	2.64
29	Zinuo	Mengla	Mengban	Mengban 101.64	n 101.64	21.73	2453	Dai	Japonica	Glutinous	Lowland	Oval shape	Brown	Yes	No Pı	Purple 24.47	7 8.58	3 3.29	2.62
30	Baihaogu	Mengla	Mengban	Mengban 101.64	n 101.64	21.73	2453	Dai	Japonica	Non-gluti- nous	Lowland	Oval shape	Yellow like stem	No	No	White 31.55	5 8.22	2 3.51	2.37
31	Nanbang- honggu	Mengla	Mengla	Mandan	101.57	21.49	660	Dai	Japonica	Non-gluti- nous	Lowland	Oval shape	Yellow	Yes	No	White 20.00	0 8.23	3.52	2.37
32	Nanbanggu	Mengla	Mengla	Mandan 101.57	101.57	21.49	660	Dai	Indica	Non-gluti- nous	Lowland	Thin long shape	Yellow like stem	No	No	White 29.57	7 8.91	2.59	3.46
33	Nanbang- shangu	Mengla	Mengla	Mandan 101.57	101.57	21.49	660	Dai	Japonica	Non-gluti- nous	Lowland	Oval shape	Yellow	Yes	No N	White 27.17	7 8.29	3.01	2.77
34	Haonuo	Jinghong	Jinghong Menghan	Manyuan 100.96	100.96 ר	21.91	2473	Dai	Indica	Glutinous	Lowland	Oval shape	Yellow like stem	No	No	White 27.93	3 9.02	2.92	3.11
35	Haoanmanle	Jinghong	Jinghong Menghan	Manyuan 100.96	100.96 ר	21.91	2473	Dai	Indica	Glutinous	Lowland	Thin long shape	Yellow like stem	No	No	White 31.76	6 9.36	5 2.86	3.31
36	Xihonggu	Menghai	Menghai Bulangshan Banzhang 100.94	n Banzhan	g 100.94	21.85	2480	Bulang	Japonica	Non-gluti- nous	Upland	Oval shape	Yellow like stem	No	No Re	Red 18.29	9 6.64	4 2.62	2.56
37	Zinuo	Menghai	Menghai Bulangshan Banzhang 100.94	Banzhan ו	g 100.94	21.85	2480	Bulang	Japonica	Glutinous	Upland	Oval shape	Purple	No	No Pl	Purple 24.09	9 7.90	3.28	2.42
38	Xihonggu	Jinghong	Jinghong Jinuoshan	Baya	100.99	22.06	2458	Jinuo	Japonica	Glutinous	Lowland	Oval shape	Yellow like stem	No	No Re	Red 18.32	2 6.69	9 2.67	2.52
39	Hongliandaogu Jinghong Jinuoshan	gnohonil u	linuoshan	Baya	100.99	22.06	2458	Jinuo	Japonica	Glutinous	Lowland	Oval shape	Yellow like stem	No	No Re	Red 23.17	7 7.52	2 2.75	2.76
40	Zinuogu	Jinghong	Jinghong Jinuoshan	Baya	100.99	22.06	2458	Jinuo	Japonica	Glutinous	Lowland	Oval shape	Yellow	No	No Pı	Purple 25.45	5 7.95	3.29	2.43

(continued)	
able 1	
ĥ	

number	Names	County Township Village	p Village	Longitude	Latitude	Altitude(m)Nation		Indica/ Japonica	Glutinous/ Lowland/ Non- Upland glutinous	Lowland/ Upland	Grain shape Hull color Hemp shell	e Hull colo		Awn Bi rii cc	Brown 1 rice g color w (1000- grain weight (g)	Grain length (mm)	Grain width (mm)	Length- width ratio
41	Ximenggu	Jinghong Jinuoshan	n Baya	100.99	22.06	2458	Jinuo	Japonica	Non-gluti- nous	Lowland	Oval shape	Yellow like stem	No	No	White 1	19.76	6.70	2.76	2.45
42	Manhonggu	Jinghong Mengwang Meng- wang	ng Meng- wang	101.29	22.49	2401	Dai	Indica	Non-gluti- nous	Lowland	Thin long shape	Yellow	No	No	White 2	22.75	8.16	2.23	3.69
43	Baishangu	Jinghong Jingha	Geniu	100.93	21.84	2482	Hani	Japonica	Non-gluti- nous	Lowland	Oval shape	Yellow	Yes	No	White 2	26.63	7.57	3.29	2.32
44	Dahonggu	Jinghong Jingha	Geniu	100.93	21.84	2482	Hani	Japonica	Glutinous	Lowland	Oval shape	Yellow	No	No Re	Red 3	31.97	7.59	3.28	2.33
45	Honggu1	Jinghong Jingha	Geniu	100.93	21.84	2482	Hani	Japonica	Non-gluti- nous	Lowland	Oval shape	Yellow like stem	No	No Re	Red 1	18.24	6.88	2.74	2.52
46	Xiaohonggu1	Jinghong Jingha	Geniu	100.93	21.84	2482	Hani	Japonica	Non-gluti- nous	Lowland	Oval shape	Yellow like stem	No	No Re	Red 2	26.49	7.75	2.94	2.66
47	Xiaohonggu2	Menghai Gelanghe	e Henan- shangzhai	100.57 Iai	21.86	2500	Hani	Japonica	Non-gluti- nous	Lowland	Short round shape	Purple- black	No	Yes Re	Red 2	21.57	6.59	3.34	1.98
48	Xiaohonggu3	Menghai Gelanghe	e Henan- shangzhai	100.57 Iai	21.86	2500	Hani	Japonica	Non-gluti- nous	Lowland	Short round shape	Yellow Pike stem	No	No Ré	Red 2	20.36	6.47	3.10	2.12
49	Honggu2	Menghai Gelanghe	e Henan- shangzhai	100.57 Iai	21.86	2500	Hani	Indica	Non-gluti- nous	Lowland	Oval shape	Yellow like stem	No	No Re	Red 2	29.00	7.77	2.88	2.72
50	Manfang1	Menghai Mengsong		Manfang 100.56	22.05	2482	Dai	Indica	Glutinous	Lowland	Oval shape	Yellow	No	No	White 2	29.72	8.48	3.13	2.72
51	Hongxiangnuo	Menghai Mengsong		Manfang 100.56	22.05	2482	Dai	Indica	Glutinous	Upland	Oval shape	Brown	Yes	No Re	Red 2	24.17	7.90	2.69	2.97
52	Manfang 2	Menghai Mengsong	ig Manfang	g 100.56	22.05	2482	Dai	Indica	Non-gluti- nous	Upland	Oval shape	Yellow like stem	No	No Re	Red 2	25.56	7.66	2.88	2.68
53	Luojiagu	Menghai Mengsong	ig Manfang	g 100.56	22.05	2482	Dai	Japonica	Non-gluti- nous	Lowland	Oval shape	Yellow like stem	No	No	White 2	24.00	6.92	2.74	2.55
54	Huipagu	Menghai Mengsong	ig Manfang	g 100.56	22.05	2482	Dai	Japonica	Non-gluti- nous	Lowland	Oval shape	Yellow like stem	No	No	White 2	20.39	6.95	2.73	2.56
55	Dibaigu	Menghai Mengsong	ig Manfang	g 100.56	22.05	2482	Dai	Japonica	Non-gluti- nous	Lowland	Oval shape	Yellow	No	No	White 3	31.68	7.95	3.59	2.22
56	Xiaohonggu	Menghai Mengsong		Manfang 100.56	22.05	2482	Dai	Japonica	Non-gluti- nous	Lowland	Short round shape	Brown	No	Yes Re	Red 2	22.67	6.17	3.06	2.03
57	Gan3	Menghai Mengsong		Manfang 100.56	22.05	2482	Dai	Indica	Glutinous	Lowland	Oval shape	Yellow	No	No	White 2	28.24	8.50	3.12	2.75
58	Daxianggu	Menghai Mengman	n Bandao	100.12	22.17	2496	Lahu	Japonica	Non-gluti- nous	Lowland	Oval shape	Brown	Yes	No	White 2	29.36	7.76	3.49	2.24
59	Bandao 1	Menghai Mengman	n Bandao	100.12	22.17	2496	Lahu	Japonica	Non-gluti- nous	Lowland	Short round shape	Purple- black	Yes	Yes W	White 2	22.50	6.84	3.16	2.18
60	Miandiangu	Menghai Mengman	n Bandao	100.12	22.17	2496	Lahu	Japonica	Non-gluti- nous	Lowland	Oval shape	Yellow	No	No	White 3	31.60	7.92	3.57	2.23
61	ming su qie	Menghai Mengman	n Bandao	100.12	22.17	2496	Lahu	Japonica	Non-gluti- nous	Lowland	Ovum shape Yellow like ster	e Yellow like stem	No	No Vo	White 2	24.44	6.84	3.14	2.20

σ
Φ
.=
-
<u> </u>
\cap
\cup
9
S
9
j e
<u>ی</u>
·
e 1
·
, e
, ble
, aldi
able .
able .

_

Sample number	Names	County Township Village Longitude	wnship	Village	Longitude	Latitude	Altitude(m)Nation Indica/ Japonic	Nation	Indica/ Japonica	Glutinous/ Lowland/ Non- Upland glutinous	Lowland/ Upland	Grain shape Hull color Hemp shell	e Hull color	r Hemp shell	Awn Brown rice color		1000- grain weight (g)	Grain length (mm)	Grain width (mm)	Length- width ratio
62	Puergu谷	Menghai Mengman Bandao	engman [100.12	22.17	2496	Lahu	Japonica	Non-gluti- Lowland nous		Oval shape	Yellow	No	No	White	29.24	8.04	3.24	2.49
63	Bandao2	Menghai Mengman Bandao	engman f	Bandao	100.12	22.17	2496	Lahu .	Japonica	Non-gluti- Lowland nous		Oval shape	Brown	Yes	No	White	30.53	7.68	3.37	2.30
64	Duodaguo	Menghai Bulangshan Akexin- zhai	langshan / ^z		100.41	21.58	1234	Bulang .	Japonica	Non-gluti- Lowland nous		Oval shape	Yellow like stem	No	No	White	22.32	6.99	3.04	2.32
65	Handihongn- uomi	Menghai Bulangshan Akexin- zhai	langshan / ^z		100.41	21.58	1234	Bulang .	Japonica	Glutinous Lowland		Oval shape	Reddish brown	No	No	White	28.98	8.21	3.32	2.49
66	Taidihongmi	Menghai Bulangshan Akexin- zhai	langshan / ^z		100.41	21.58	1234	Bulang .	Japonica	Non-gluti- Lowland nous		Oval shape	Yellow like stem	No	No	Red	21.23	6.63	2.91	2.31
67	Kaonuozhang Menghai Bulangshan Akexin- zhai	Menghai Bu	langshan / ^z		100.41	21.58	1234	Bulang .	Japonica	Glutinous Lowland		Oval shape	Yellow like stem	No	No	White	24.64	7.20	3.17	2.29
68	HongmiRed Menghai Bulangshan Akexin- zhai	Menghai Bu	langshan / ^z		100.41	21.58	1234	Bulang .	Japonica	Non-gluti- Lowland nous		Oval shape	Yellow like stem	No	No	Red	23.13	6.68	2.83	2.40
69	Xiaohonggu4 Menghai Mengwang Basan	Menghai M£	engwang f		100.47	22.38	796	Dai	Indica	Glutinous Lowland		Oval shape	Yellow like stem	No	No	Red	31.13	7.97	3.00	2.69
70	Dihonggu	Menghai Menga		Chengzi 100.33	100.33	22.18	2483	Lahu .	Japonica	Non-gluti- Lowland nous		Oval shape	Yellow like stem	No	No	Red	25.32	6.91	3.15	2.22

Table 2 Questions in semi-structured interviews

	Questions	Answers	
Demographic characteristic of respondents	Q1: Gender	A: Male	B: Female
	Q2: Ethnicity		
	Q3: Age		
	Q4: Education	A: Illiterate	B: Primary school
		C: Middle school	D: High school or above
	Q5: Main occupation	A: Farming	B: Salaried temporary work
		C: Trading	D: Student
Characteristics of landraces	Q1: How many types of landraces do you have in your hou Q2: For each type of landraces, inquire about the following lowland/upland rice, planting altitude, grain shape, size, ler and seed sources	agronomic charact	
Use of landraces	Q1: What are the reasons for choosing to cultivate these landraces?	A: Outstanding characteristics	B: Economic value
		C: Cultural value	D: Daily consumption
	Q2: Apart from daily consumption, are these landraces also used in other traditional festivals?	A: Yes	B: No
	Q3: Which traditional activities or festivals do you use the landraces in, and what is the significance behind it?		
Conservation status of landraces	Q1: What is the current proportion of cultivation for lan- draces?		
	Q2: How much loss has occurred in the landraces com- pared to before?		
	Q3: What are the reasons for the loss of these landraces?		

the retained traits, a cluster analysis of the 70 landraces was systematically performed, leveraging the UPGMA method through the vegan package [49], and the plot was generated using the ggplot2 package [50].

Results

Diversity of landraces in Xishuangbanna

A total of 70 landraces under the on-farm conservation were obtained from 20 villages across 18 townships of

Table 3 Primary features, standards, and assignments of agronomic traits across landraces

Agronomic traits	Phenotype
Indica/japonica (T1)	Indica (1); Japonica (2)
Glutinous/non-glutinous (T2)	Non-glutinous (1); Glutinous (2)
Lowland/upland (T3)	Lowland (1); Upland (2)
Grain shape (T4)	Short round shape (1); Ovum shape (2); Oval shape (3); Thin long shape (4)
Hull color (T5)	Yellow like stem (1); Yellow (2); Brown (3); Reddish brown (4); Purple (5); Purple-black (6)
Hemp shell (T6)	Yes (1); No (2)
Awn (T7)	Yes (1); No (2)
Brown rice color (T8)	White (1); Red (2); Purple (3)
1000-grain weight (T9)	Weight of 1000 pure seeds in dry air (g)
Grain length (T10)	Ripe and full grain length (mm)
Grain width (T11)	Width of the widest part on either side of the inner and outer glume of the mature full grain (mm)
Length-width ratio (T12)	Ratio of grain length to width

Menghai, Mengla, and Jinghong (Table 1). The field collection of rice landraces is depicted in Fig. 2. Diversity differences across regions, traits, and ethnicities were examined by calculating the Shannon–Wiener index, with results presented in Fig. 3.

(1) Regional Diversity

Within the two counties and one city, Mengla exhibited the highest tally of collected landraces, totaling 33, followed by Menghai with 26, and Jinghong with the least at 11. The mean Shannon– Wiener index of the 12 traits displayed consistent diversity in Menghai and Mengla at 1.02, while Jinghong exhibited lower diversity at 0.81 (Fig. 3A). This outcome suggests that the rice landraces in Jinghong tend to be more homogenous. Notably, two traits displayed Shannon–Wiener indices of 0, namely T3 and T7, signifying the absence of upland rice and all varieties lacking awns. Moreover, the hull color of rice varieties in Jinghong City showcased considerable uniformity, with only two types: stem yellow (8 samples) and yellow (3 samples).

(2) Trait Diversity

Ethnic minorities in Xishuangbanna have cultivated diverse landraces well-suited to the local ecological environment, with disparities noted between varieties for both first-class traits (T1-T8) and second-class (T9-T12) (Fig. 3E). The Shannon-Wiener index results, depicted in Fig. 3B, underscore broader diversity among the second-class traits. The distribution of the 70 resources is detailed as follows: 27 indica, 43 japonica; 25 glutinous, 45 nonglutinous; 12 upland, 58 lowland; 13 hemp shell, 57 non-hemp shell; 5 with awns, 65 without awns. Among the first-class traits, grain shape, hull color, and brown rice color were relatively abundant. Hull color exhibited the highest diversity, encompassing vellow like stem (40 varieties), vellow (13 varieties), brown (6 varieties), reddish brown (6 varieties), purple (2 varieties), and purple-black (3 varieties). Notably, four distinct grain shapes were recorded, comprising a short round shape (4 varieties), an ovum shape (1 variety), an oval shape (56 varieties), and a thin long shape (9 varieties). In addition to 50 white varieties, 16 red varieties, and four purple varieties were collected. The distribution of the four purple varieties is specified as follows: from a Yao in Mengla (#9), from a Dai in Mengla (#29), from a Bulang in Menghai (#37), and from a Hani in Jinghong (#40).

Statistical analysis of the information and number of resources across each level of the secondclass traits unveiled significant differences among resources, albeit with a generally normal distribution. The range of 1000-grain weight spanned from 18.24 to 35.87 g, predominantly concentrated between 22 and 26 g, exhibiting the largest coefficient of variation (15.42%, Table 4). Only seven materials boasted grain lengths exceeding 9.00 mm, with the heaviest and longest resource being #19, collected in Mengla, featuring a 1000-grain weight of 35.87 g and a grain length of 9.58 mm. Conversely, the shortest grain length was attributed to #56 at 6.16 mm (Fig. 3E). Notably, #42 collected from a Dai family in Jinghong, exhibited a slender profile with the smallest grain width at 2.23 mm (Fig. 3E), while the widest grain width measured 3.58 mm (#55). The length-width ratio emerged as the second-class trait with the largest coefficient of variation, an essential consideration in breeding, with 16 materials boasting a ratio exceeding 3, among which only one was collected from a Yi family, seven from Dai families, and eight from Yao families.

(3) Naming Diversity

Grain shape, size, glutinousness, hull color, and brown rice color are significant criteria for local farmers' folk classification and naming of landraces. For instance, #9, characterized by its glutinous nature and purple hull and brown rice color, earns the name "Zinuo" (Purple Glutinous). Similarly, #38, featuring thin grains and red-colored brown rice, is dubbed "Xihonggu" (Thin Red Grain), while #44, with larger grains and red-colored brown rice, is named "Dahonggu" (Big Red Grain). Apart from these characteristic-based names, different ethnic groups possess their naming customs. For instance, the Dai people often append the term "毫" (hao) to rice variety names, particularly in the case of glutinous rice. Moreover, aside from the agronomic traits surveyed in this study, the aroma post-cooking serves as another crucial criterion for local naming conventions. For example, #51, exhibiting a strong fragrance post-cooking and red coloration, earns the title "Hongxiangnuo" (Red Fragrant Glutinous).

(4) Diversity of Dai Ethnic Glutinous Rice

The inventory of glutinous rice resources reveals cultivation among the Dai, Yao, Bulang, Jinuo, and Hani ethnic groups. Of the total samples collected, 25 (comprising 36%) were glutinous rice varieties, with Dai households contributing 12 samples, constituting 44%. The Yao ethnic group follows closely with six samples, while the Jinuo and Bulang ethnic groups each contribute three samples, and the Hani ethnic group offers only one sample. Assessing the diversity of glutinous rice among different ethnic groups using the Shannon–Wiener index (Fig. 3C), the results indicate that Dai ethnic group resources boast the highest average Shannon-Wiener index of 0.82, trailed by the Yao at 0.77, Jinuo at 0.64, and Bulang with the lowest at 0.53. This suggests that glutinous rice resources cultivated by Dai households exhibit higher diversity.

Clustering of phenotypic traits

To mitigate noise and address multicollinearity during the clustering process, a correlation analysis of agronomic traits was performed using the Pearson correlation coefficient, as depicted in Fig. 3D. For traits that were significantly correlated, only one trait was retained. The principle was to retain as many factors as possible, keeping both the first-class traits and the second-class traits. Eventually, T2, T3, T4, T6, T8, T9, and T11 were selected as input conditions for clustering. Based on genetic distance, the clustering analysis of agronomic traits of rice landraces indicated that at a genetic distance of 1.15, the 70 samples could be categorized into seven clusters (Fig. 4A). The heatmap of the first-class traits and the trait plot of the second-class traits reveal that the primary traits influencing clustering differentiation are the first-class traits.

The first-class seeds predominantly consisted of nonglutinous, lowland, and non-hemp shell rice. Conversely,




Fig. 2 Display of rice landraces varieties in Xishuangbanna

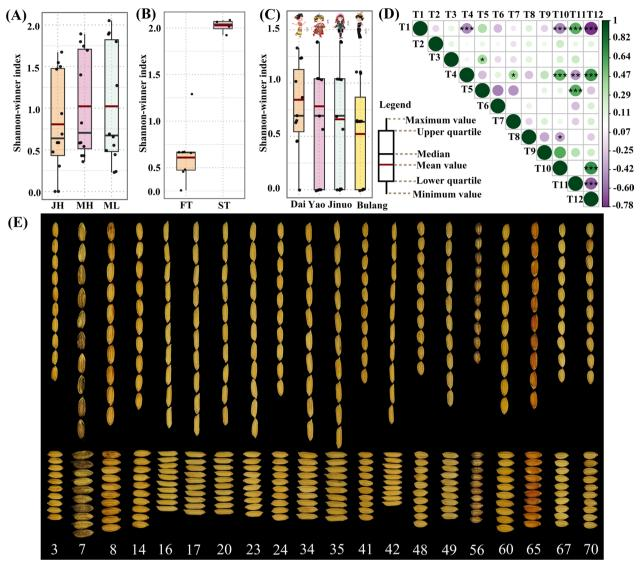


Fig. 3 Diversity and Correlation of Phenotypic Traits. **A** Evaluation of regional H', JH (Jinghong), MH (Menghai), ML (Mengla); **B** Assessment of H' between first-class traits (FT) and second-class traits (ST); **C** Comparison of H' in glutinous rice resources across different ethnic groups; **D** Pearson correlation analysis between traits, with circle size indicating *p*-values (***p < 0.001, **p < 0.05), and circle color representing the magnitude of the correlation coefficient; **E** Depiction of seed diversity for notable resources

Table 4	Statistical	analysis	results	of	second-class	traits	of	rice
landrace	S							

Trait	Minimum value	Maximum value	Mean	SD	Coefficient of variation (%)
T9 (g)	18.24	35.87	26.11	3.99	15.42
T10 (mm)	6.17	9.58	7.91	0.83	10.61
T11 (mm)	2.23	3.58	3.01	0.32	10.78
T12	1.98	3.87	2.68	0.42	15.55

the second-class seeds were predominantly glutinous, lowland, and non-hemp shell rices. The third class comprised non-glutinous, hemp shell rice, while the fourth class comprised glutinous upland rices. Additionally, the fifth class comprised non-glutinous upland rice, and the sixth class comprised glutinous hemp shell rices. The final class comprised only one material, a distinct rice resource attributed to the Dai people, characterized as glutinous, upland rice with an oval shape, hemp shell, and

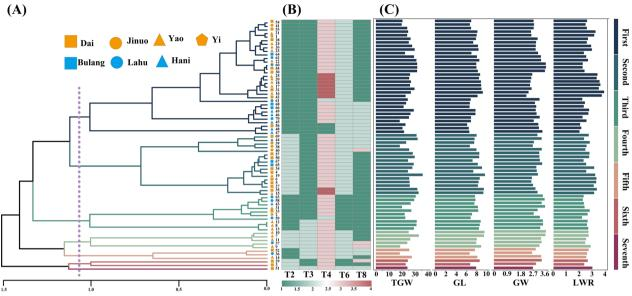


Fig. 4 Phenotypic trait clustering diagram. A UPGMA method-based clustering results for T2, T3, T4, T6, T8, T9, T11; B Heatmap of the first-class traits used in cluster analysis; C the second-class traits, thousand grain weight (TGW), grain length (GL), grain width (GW), and length–width ratio (LWR)

red-brown rice, further highlighting the uniqueness of Dai glutinous rice. Within each class, several subclasses were further divided based on other traits.

The protection of glutinous rice in Dai traditional culture

The cultivation scale of glutinous rice in the Dai ethnic areas of Xishuangbanna has undergone four periods of change (Fig. 5A). However, the Dai people possess a wealthier resource of glutinous rice, and through our research, we have found that traditional culture plays a significant role in the protection of glutinous rice resources. Glutinous rice is indispensable in Dai dietary, medicinal, festival, and ritual cultures.

The initial cultivation of glutinous rice by the Dai people stemmed from its sticky texture, which made it convenient for consumption during labor-intensive activities. Today, many Dai villages prioritize glutinous rice cultivation to meet their dietary needs, with glutinous rice forming a staple part of their diet. Glutinous rice is not only consumed as a staple but is also used in various culinary preparations, such as Kao luosuo (Fig. 5C-1) and rice noodles (Fig. 5C-3), as well as in fermented foods and dips (Fig. 5C-2). This cultural reliance and fondness for glutinous rice have contributed to preserving glutinous rice varieties among the Dai population.

Beyond culinary uses, glutinous rice serves medicinal, ceremonial, and religious purposes within Dai culture. For instance, water from washing glutinous rice is used for hair care, and purple rice is valued for its medicinal properties, including its use to enrich blood and energy, strengthen kidneys, and moisten the liver, especially as a health food for pregnant women and other patients. During festival celebrations, such as the Kaimen Festival, Guanmen Festival, and Water-Sprinkling Festival, Dai people often serve colorful rice to their guests, a custom promoting the preservation of colored glutinous rice resources. During marriage ceremonies, families will often exchange a basket of home-bred glutinous rice seeds, symbolizing a bountiful and sweet life after marriage. Glutinous rice is also indispensable in Dai religious and sacrificial activities. The glutinous rice, which has been passed down and developed by the Dai ethnic group in Xishuangbanna for a long time, is closely adapted to the local ecological environment and intimately related to the Dai people's lives. It serves as one of the important material carriers of the unique cultural heritage in the local society.

Discussion

The diversity of rice landraces in the Xishuangbanna region

The 70 rice landraces collected in this study exhibit differences in morphology, color, and quality, reflecting the diversity of resources. The distinctive rainforest climate conditions and unique geographical environment of Xishuangbanna have fostered an ideal setting for rice cultivation, nurturing and cultivating a diverse array of rice germplasm resources. Xishuangbanna experiences a warm and humid climate throughout the year, characterized by a dry season from November to April of the



5. Shampoo

7. Sacrifical rope

8. Fresh rice rope

```
Fig. 5 Relationship between glutinous rice in Xishuangbanna and Dai traditional culture A Alterations in the scale of glutinous rice cultivation
in Xishuangbanna; B Protection and threats to landraces; C Dai glutinous rice and culture
```

following year, followed by a wet season from May to October. Correspondingly, the rice planting season is divided into early and late rice seasons [51]. The region predominantly consists of mountains and hills, encompassing approximately 95% of the area, with an extensive network of 2761 rivers coursing through it. This abundance of water resources facilitates the cultivation of upland and lowland rice, contributing to the proliferation of diverse rice landraces [23, 52].

In addition to its ecological richness, cultural diversity plays a pivotal role in fostering biodiversity. Previous studies have highlighted the intrinsic connection between the linguistic and cultural diversity of indigenous communities and local biodiversity, as these communities possess distinct yet equally effective methods of understanding and preserving biodiversity [53, 54]. For instance, the diversity of sorghum in the Kenyan mountains and maize in the Chiapas state of Mexico has been associated with local cultural and linguistic diversity [55–57]. The multi-ethnic landscape of Xishuangbanna, home to 13 native ethnic groups such as the Dai, Yao, and Hani. Each indigenous ethnic group in Xishuangbanna has a longstanding tradition of rice cultivation, relying heavily on rice production for sustenance and livelihood.

These communities have developed unique rice cultures influenced by their cultural demands and environmental contexts, leading to the diversification of rice landraces [58, 59]. Examples include the Hani terraced Yuelianggu, the Bai people's Changmaogu, and the Dai's Haopi and Haomuxi, which were bred and domesticated to suit local ecological conditions and fulfill cultural requirements [60–62]. For instance, the Dai's Haopi and Haomuxi are sweet, soft, and glutinous rice varieties used in religious offerings and as tribute rice presented to the emperor [63]. The Changmaogu is a rice landrace by the Bai people, adapted to high-altitude areas, high-yielding, and with high nutritional value. It is used by them for health preservation and as dowry during marriage [61].

Languages are not only just a medium of communication but also repositories of traditional knowledge [64]. The endangerment of languages often leads to the loss of traditional knowledge related to biodiversity [65, 66]. Folk naming of organisms, rooted in centuries of ethnic practices, customs, folklore, and cultural beliefs, is a vital manifestation of community language and culture [67]. It integrates economic value, utility characteristics, appearance, and growth habits of plants and animals for comprehensive identification and naming, reflecting a profound understanding by the common people. Thus, mastering these folk classifications can advance the protection of endangered languages [68]. The study on the folk naming of edible plants in the Kanekes community of Banten, Indonesia, reveals that plant names are associated with morphology, ecology, utility, and quality [69]. Similarly, a folk classification of fish by the Vaie people yields similar results [70].

Overall, the environmental conditions and traditional rice cultures of minority ethnic groups in Xishuangbanna have contributed to the domestication of unique and diverse rice varieties. These rice landraces are essential agriculture assets, serving as strategic resources for ensuring national food security and ecological stability. They serve as staple foods, nutritional supplements, and medicinal resources for indigenous communities and offer a rich reservoir of genetic material for breeding new varieties and conducting biotechnological research [2].

Culture promotes the conservation of traditional farming varieties

Indeed, communities adapt to and shape their environments and the kinds of biodiversity that can thrive in them through their cultural practices. Traditional customary practice holds considerable sway over crop diversity in indigenous regions worldwide, including ethnic minority regions in China [71]. Apart from the Dai people, other ethnic minorities also play a vital role in preserving rice landraces diversity. For example, the Dong people cultivate Kam Sweet Rice, a local variety [72]. The preservation of local crop varieties is intertwined with the ecological environment and traditional culture of ethnic groups. For instance, the Yi people in Liangshan use buckwheat as their staple food, not only because it can be grown in cold and arid environments but also to protect Yi dietary habits, medicinal culture, festival customs, and seasonal rituals [19]; In the Sub-Saharan region, traditional knowledge has played a critical role in breeding durum wheat [73]. The rice-fish co-culture approach used in Zhejiang, China, has protected the carp diversity [74].

The rice landraces in Xishuangbanna face a rapid decline influenced by both internal and external factors, with a notable impact on the glutinous rice varieties cherished by the Dai ethnic group. This mainly includes large-scale cultivation of other cash crops, government-led cultivation of hybrid rice, impacts from foreign cultures, and inheritance vacancy [75].

Despite the potential for lower yields compared to modern hybrid varieties in certain conditions, many farmers worldwide still prefer local varieties for various reasons. Throughout millennia of agricultural history and cultural evolution, ethnic minorities have preserved, selected, and exchanged seeds within their unique cultural contexts. This ongoing process has enriched the region with diverse seeds tailored to specific needs and environmental conditions, fostering a vibrant agricultural ecosystem. Therefore, it is necessary to expedite the collection of more rice germplasm resources, safeguard the diversity of rice landraces, and concurrently preserve the rich cultural heritage of ethnic minorities.

Conclusion

The 70 samples of rice landraces collected in Xishuangbanna display diversity across various traits such as indica or japonica type, glutinous or non-glutinous, brown rice color, grain length, and width, highlighting the abundant genetic variability present in the region. The richness in genetic diversity can be attributed to the favorable natural environment and the presence of diverse ethnic groups, both of which play pivotal roles in the conservation of rice landraces. Among the ethnic groups, the Dai people stand out as the primary cultivators of glutinous rice, showcasing higher diversity compared to other groups. Their cultural practices surrounding dietary habits, medicinal uses, festivals, and sacrificial ceremonies have contributed significantly to the preservation of glutinous rice resources, thus safeguarding their cultural heritage. However, conservation efforts face challenges due to the promotion of hybrid rice, extensive cultivation of other

cash crops, the influx of external populations, and the erosion of traditional knowledge. These challenges pose unprecedented threats to rice landraces in the region. Moreover, local communities should be encouraged to continue and expand the cultivation of traditional rice varieties, thereby promoting on-farm conservation practices. This initiative not only enhances the availability of superior germplasm for rice breeding but also serves as a crucial mechanism for cultural preservation, ensuring the continuity of traditional practices and knowledge systems.

Abbreviations

KSR Kam Sweet Rice

- JH Jinghong
- MH Menghai
- ML Mengla
- FT First-class traits
- ST Second-class traits

Acknowledgements

We are very grateful to the local people in Xishuangbanna, Yunnan, China, who provided valuable information about rice landraces and traditional ethnic cultures. Members of Xishuangbanna Institute of Agricultural Sciences for participating in the field surveys.

Author contributions

LZH and JXX conceived and designed the study. FW and TS collected the data. FW interpreted and analyzed data, wrote the manuscript. LZH identified the rice landraces. FW, TS, SY, CHL and ZC participated in the field surveys. LZH modified the manuscript. All authors read and approved the final version.

Funding

This work was supported by the National Key Research and Development Program of China (2021YFD1200500), the CAAS Science and Technology Innovation Program, and the National Crop Germplasm Resources Center (NCGRC-2023-02).

Availability of data and materials

All data generated or analyzed during this study were included in this published article (along with the supplementary files).

Declarations

Ethics approval and consent to participate Not applicable.

Consent for publication

Not applicable.

Competing interests

The authors declare no competing interests.

Author details

¹Key Laboratory of Ecological Environment in Minority Areas (Minzu University of China), National Ethnic Affairs Commission, Beijing 100081, China. ²College of Life and Environmental Sciences, Minzu University of China, Beijing 100081, China. ³Institute of Crop Sciences, Chinese Academy of Agricultural Sciences, Beijing 100081, China. ⁴State Key Laboratory of Crop Gene Resources and Breeding, Institute of Crop Sciences, Chinese Academy of Agricultural Sciences, Beijing 100081, China. ⁵Institute of Agricultural Sciences, Beijing 100081, China. ⁵Institute of Agricultural Sciences, Beijing 100081, China. ⁵Institute of Agricultural Sciences, Chinese Academy of Agricultural Sciences, Beijing 100081, China. ⁵Institute of Agricultural Sciences, Chinese Academy of Agricultural Biotechnology, China Agricultural University, Beijing 100193, China.

Received: 10 February 2024 Accepted: 1 April 2024 Published online: 29 April 2024

References

- Chau JH, Born C, McGeoch MA, Bergstrom D, Shaw J, Terauds A, et al. The influence of landscape, climate and history on spatial genetic patterns in keystone plants (*Azorella*) on sub-Antarctic islands. Mol Ecol. 2019;28(14):3291–305. https://doi.org/10.1111/mec.15147.
- Krug AS, Drummond EBM, Van TDL, Warschefsky EJ. The next era of crop domestication starts now. Proc Natl Acad Sci. 2023;120(14):e2205769120. https://doi.org/10.1073/pnas.2205769120.
- Delêtre M, McKey DB, Hodkinson TR. Marriage exchanges, seed exchanges, and the dynamics of manioc diversity. Proc Natl Acad Sci. 2011;108(45):18249–54. https://doi.org/10.1073/pnas.1106259108.
- Huang W, Gilbert S, Poulev A, Acosta K, Lebeis S, Long C, et al. Hostspecific and tissue-dependent orchestration of microbiome community structure in traditional rice paddy ecosystems. Plant Soil. 2020;452(1):379–95. https://doi.org/10.1007/s11104-020-04568-3.
- Pfeiffer JM, Dun S, Mulawarman B, Rice KJ. Biocultural diversity in traditional rice-based agroecosystems: indigenous research and conservation of mavo (*Oryza sativa* L.) upland rice landraces of eastern Indonesia. Environ Dev Sustain. 2006;8(4):609–25. https://doi.org/10.1007/ s10668-006-9047-2.
- Ma N, Yang L, Min Q, Bai K, Li W. The significance of traditional culture for agricultural biodiversity—experiences from GIAHS. J Resour Ecol. 2021;12(4):453–61. https://doi.org/10.5814/j.issn.1674-764x.2021.04.003.
- Congretel M, Pinton F. Local knowledge, know-how and knowledge mobilized in a globalized world: a new approach of indigenous local ecological knowledge. People Nat. 2020;2(3):527–43. https://doi.org/10. 1002/pan3.10142.
- Huisman JLA, Majid A, van Hout R. The geographical configuration of a language area influences linguistic diversity. PLoS ONE. 2019;14(6):e0217363. https://doi.org/10.1371/journal.pone.0217363.
- Yang Y, Bai K, Li G, Jarvis DI, Long C. Assessment of the resilience in SEPLS (Socio-ecological production landscapes and seascapes) in Yanuo Village, Xishuangbanna, Southwest China. Sustainability. 2020;12(9):3774. https:// doi.org/10.3390/su12093774.
- Cheng Z, Luo BS, Fang Q, Long CL. Ethnobotanical study on plants used for traditional beekeeping by Dulong people in Yunnan. China J Ethnobiol Ethnomed. 2020;16:61. https://doi.org/10.1186/s13002-020-00414-z.
- Cheng Z, Hu X, Lu X, Fang Q, Meng Y, Long C. Medicinal plants and fungi traditionally used by Dulong people in Northwest Yunnan, China. Front Pharmacol. 2022. https://doi.org/10.3389/fphar.2022.895129.
- He Y, Zhang K, Shi Y, Lin H, Huang X, Lu X, et al. Genomic insight into the origin, domestication, dispersal, diversification and human selection of Tartary buckwheat. Genome Biol. 2024;25(1):61. https://doi.org/10.1186/ s13059-024-03203-z.
- Yan LJ, Fan PZ, Wambulwa MC, Qi HL, Chen Y, Wu ZY, et al. Humanassociated genetic landscape of walnuts in the Himalaya: implications for conservation and utilization. Divers Distrib. 2024;30(4):e13809. https://doi. org/10.1111/ddi.13809.
- Zeng X, Guo Y, Xu Q, Mascher M, Guo G, Li S, et al. Origin and evolution of qingke barley in Tibet. Nat Commun. 2018;9(1):5433. https://doi.org/10. 1038/s41467-018-07920-5.
- Guo W, Xin M, Wang Z, Yao Y, Hu Z, Song W, et al. Origin and adaptation to high altitude of Tibetan semi-wild wheat. Nat Commun. 2020;11(1):5085. https://doi.org/10.1038/s41467-020-18738-5.
- Jarvis D. Crop genetic diversity in the field and on the farm: principles and applications in research practices. New Haven: Yale University Press; 2016.
- Khoury CK, Brush S, Costich DE, Curry HA, Haan S, Engels JMM, et al. Crop genetic erosion: understanding and responding to loss of crop diversity. New Phytol. 2022;233(1):84–118. https://doi.org/10.1111/nph.17733.
- Lei QY, Zhou JJ, Xiong Y, Zhang WH, Luo J, Long CL. Genetic diversity evaluation and conservation of Kam Fragrant Glutinous Rice (*Oryza sativa* L.) Germplasm in Southeast Guizhou, China. Plants. 2021;10(9):1898. https://doi.org/10.3390/plants10091898.
- Song YJ, Fang Q, Jarvis D, Bai KY, Liu DM, Feng JC, et al. Network analysis of seed flow, a traditional method for conserving tartary buckwheat (*Fagopyrum tataricum*) landraces in Liangshan, Southwest China. Sustainability. 2019;11:4263. https://doi.org/10.3390/su11164263.
- Khairullah I. Indigenous knowledge cultivation of local rice varieties "Siam Mutiara" and "Siam Saba" at Tidal Swampland. BIO Web Conf. 2020. https:// doi.org/10.1051/bioconf/20202001007.

- Qiu Q, Wang L, Wang K, Yang Y, Ma T, Wang Z, et al. Yak whole-genome resequencing reveals domestication signatures and prehistoric population expansions. Nat Commun. 2015;6(1):10283. https://doi.org/10.1038/ ncomms10283.
- Song YJ, Dong YM, Wang J, Feng JC, Long CL. Tartary buckwheat (*Fag-opyrum tataricum* Gaertn.) landraces cultivated by Yi people in Liangshan, China. Genet Resour Crop Evol. 2020;67(3):745–61. https://doi.org/10. 1007/s10722-019-00852-z.
- Jarvis DI, Brown AHD, Cuong PH, Collado-Panduro L, Latournerie-Moreno L, Gyawali S, et al. A global perspective of the richness and evenness of traditional crop-variety diversity maintained by farming communities. Proc Natl Acad Sci. 2008;105(14):5326–31. https://doi.org/10.1073/pnas. 0800607105.
- 24. Mascher M, Schreiber M, Scholz U, Graner A, Reif JC, Stein N. Genebank genomics bridges the gap between the conservation of crop diversity and plant breeding. Nat Genet. 2019;51(7):1076–81. https://doi.org/10. 1038/s41588-019-0443-6.
- Gewin V. Weeds warrant urgent conservation. Nature. 2013. https://doi. org/10.1038/nature.2013.13422.
- Allan V, Vetriventhan M, Senthil R, Geetha S, Deshpande S, Rathore A, et al. Genome-wide DArTSeq genotyping and phenotypic based assessment of within and among accessions diversity and effective sample size in the diverse Sorghum, Pearl Millet, and Pigeonpea Landraces. Front Plant Sci. 2020;11:587426. https://doi.org/10.3389/fpls.2020.587426.
- Ramirez-Villegas J, Khoury CK, Achicanoy HA, Diaz MV, Mendez AC, Sosa CC, et al. State of ex situ conservation of landrace groups of 25 major crops. Nat Plants. 2022;8(5):491–9. https://doi.org/10.1038/ s41477-022-01144-8.
- Bellon MR, Mastretta-Yanes A, Ponce-Mendoza A, Ortiz-Santamaría D, Oliveros-Galindo O, Perales H, et al. Evolutionary and food supply implications of ongoing maize domestication by Mexican campesinos. Proc R Soc B: Biol Sci. 1885;2018(285):20181049. https://doi.org/10.1098/rspb. 2018.1049.
- Bellon MR, Pham JL, Jackson MT. Genetic conservation: a role for rice farmers. Netherlands: Springer; 1997. p. 263–89. https://doi.org/10.1007/ 978-94-009-1437-7_17.
- Smith O, Nicholson WV, Kistler L, Mace E, Clapham A, Rose P, et al. A domestication history of dynamic adaptation and genomic deterioration in Sorghum. Nat Plants. 2019;5(4):369–79. https://doi.org/10.1038/ s41477-019-0397-9.
- Purugganan MD, Fuller DQ. The nature of selection during plant domestication. Nature. 2009;457(7231):843–8. https://doi.org/10.1038/natur e07895.
- Wang YJ, Wang YL, Sun XD, Caiji ZM, Yang JB, Cui D, et al. Influence of ethnic traditional cultures on genetic diversity of rice landraces under on-farm conservation in southwest China. J Ethnobiol Ethnomed. 2016;12(1):51. https://doi.org/10.1186/s13002-016-0120-0.
- Wang JY, Jiao AX, Chen HC, Ma XD, Cui D, Han B, et al. Status and factors influencing on-farm conservation of Kam Sweet Rice (*Oryza sativa* L.) genetic resources in southeast Guizhou Province, China. J Ethnobiol Ethnomed. 2018;14(1):76. https://doi.org/10.1186/s13002-018-0256-1.
- Chala T, Tahir A. Assessment of on-farm diversity status and farmer's perception for landraces crops at Eastern Hararghe, Ethiopia. Agric For Fishe. 2021;10(4):152–9. https://doi.org/10.11648/j.aff.20211004.15.
- Xu FR, Yang YY, Zhang EL, XX A, Tang CF, Dong C, et al. On-farm conservation and utilization of paddy rice, wheat and maize landrace varieties in 15 unique ethnic groups in Yunnan, China. Hereditas. 2012;34(11):1481– 90. https://doi.org/10.3724/SPJ.1005.2012.01465.
- Zeng YW, Sun D, Du J, Pu XY, Yang SM, Yang XM, et al. Identification of QTLs for resistant starch and total alkaloid content in brown and polished rice. Genet Mol Res. 2016;15(3):1–11. https://doi.org/10.1270/jsbbs.57.91.
- Zeng Y, Zhang H, Li Z, Shen S, Sun J, Wang M, et al. Evaluation of genetic diversity of rice landraces (*Oryza sativa* L.) in Yunnan, China. Breed Sci. 2007;57(2):91–9. https://doi.org/10.1270/jsbbs.57.91.
- Jiang C, Rashid MAR, Zhang Y, Zhao Y, Pan Y. Genome wide association study on development and evolution of glutinous rice. BMC Genomic Data. 2022;23(1):23–33. https://doi.org/10.1186/s12863-022-01033-1.
- Yang ZH, Lai MU. From glutinous rice to rice: motivation and influence of the change of the staple food of the Dai people in Xishuangbanna. J Yunnan Natl Univ Soc Sci. 2022;39(05):30–7. https://doi.org/10.13727/j. cnki.53-1191/c.20220905.004.

- Yang H, Lu CM, Jia YF, Han GY, Li LG, Du L, et al. Genetic diversity of Yunnan glutinous rice revealed by SSR markers. Mol Plant Breed. 2008;06:1068–74.
- 41. Yang ZH. The historical change of glutinous rice cultivation of the Dai in Xishuangbanna. Guangxi Ethn Stud. 2016;02:114–23.
- Zhang Q, Cheng Z, Fan YX, Zhang DZ, Wang MM, Zhang JH, et al. Ethnobotanical study on edible flowers in Xishuangbanna, China. J Ethnobiol Ethnomed. 2023;19(1):43. https://doi.org/10.1186/s13002-023-00608-1.
- Shen SC, Xu GF, Li DY, Clements DR, Zhang FD, Jin GM, et al. Agrobiodiversity and in situ conservation in ethnic minority communities of Xishuangbanna in Yunnan Province, Southwest China. J Ethnobiol Ethnomed. 2017;13(1):28. https://doi.org/10.1186/s13002-017-0158-7.
- Cheng Z, Lu XP, Lin FK, Naeem A, Long CL. Ethnobotanical study on wild edible plants used by Dulong people in northwestern Yunnan, China. J Ethnobiol Ethnomed. 2022;18(1):3. https://doi.org/10.1186/ s13002-022-00501-3.
- Liu S, Huang X, Bin Z, Yu B, Lu Z, Hu R, Long C. Wild edible plants and their cultural significance among the Zhuang ethnic group in Fangchenggang, Guangxi, China. J Ethnobiol Ethnomed. 2023;19(1):52. https://doi. org/10.1186/s13002-023-00623-2.
- Han LZ, Ma XD, Wei XH, Cui D, Cao GL, Han B. The technical specifications for rice germplasm resource identification technical specifications. Beijing: China Agriculture Press; 2021.
- Li JM, Cui D, Tang CF, XX A, Yu TQ, Ma XD, et al. Comparative phenotypic diversity of rice landraces collected in two periods in Yunnan, China. J Plant Genet Resour. 2015;16(02):238–44. https://doi.org/10.13430/j.cnki. jpgr.2015.02.004.
- Revelle W. psych, Procedures for Personality and Psychological Research. Software. 2017.
- Dixon P. VEGAN, a package of R functions for community ecology. J Veg Sci. 2003;14(6):927–30.
- Wickham H. ggplot2. elegant graphics for data analysis. New York: Spring; 2016.
- Tang CF, Zhang EL, Dong C, XX A, Zhang FF, Sheng SQ, et al. Analysis on phenotypic diversity of rice landraces newly collected in Yunnan Province. J Plant Genet Resour. 2018;19(06):1106–16. https://doi.org/10. 13430/j.cnki.jpgr.20180423003.
- Liu HM, Xu ZF, Xu YK, Wang JX. Practice of conserving plant diversity through traditional beliefs: a case study in Xishuangbanna, southwest China. Biodivers Conserv. 2002;11(4):705–13. https://doi.org/10.1023/A: 1015532230442.
- Frainer A, Mustonen T, Hugu S, Andreeva T, Arttijeff E-M, Arttijeff I-S, et al. Cultural and linguistic diversities are underappreciated pillars of biodiversity. Proc Natl Acad Sci. 2020;117(43):26539–43. https://doi.org/10.1073/ pnas.2019469117.
- Gorenflo LJ, Romaine S, Mittermeier RA, Walker-Painemilla K. Co-occurrence of linguistic and biological diversity in biodiversity hotspots and high biodiversity wilderness areas. Proc Natl Acad Sci. 2012;109(21):8032–7. https://doi.org/10.1073/pnas.1117511109.
- Westengen OT, Okongo MA, Onek L, Berg T, Upadhyaya H, Birkeland S, et al. Ethnolinguistic structuring of sorghum genetic diversity in Africa and the role of local seed systems. Proc Natl Acad Sci. 2014;111(39):14100–5. https://doi.org/10.1073/pnas.1401646111.
- Labeyrie V, Thomas M, Muthamia ZK, Leclerc C. Seed exchange networks, ethnicity, and sorghum diversity. Proc Natl Acad Sci. 2016;113(1):98–103. https://doi.org/10.1073/pnas.1513238112.
- Perales HR, Benz BF, Brush SB. Maize diversity and ethnolinguistic diversity in Chiapas, Mexico. Proc Natl Acad Sci. 2005;102(3):949–54. https://doi. org/10.1073/pnas.0408701102.
- Ma Y, Luo BS, Zhu Q, Ma DX, Wen Q, Feng JC, et al. Changes in traditional ecological knowledge of forage plants in immigrant villages of Ningxia, China. J Ethnobiol Ethnomed. 2019;15(1):65. https://doi.org/10.1186/ s13002-019-0333-0.
- Feng JM, He HH, Zhu YY, Li CY. Correlation between geographic patterns of cultivar diversity of rice (*Oryza sativa* L.) and environmental factors, local culture in Yunnan. J Yunnan Agric Univ. 2010;25(4):451–7. https:// doi.org/10.16211/j.issn.1004-390x(n).2010.04.006.
- 60. Zhang D. Research on the impact of Bulang national indigenous knowledge to diversity of indigenous rice varieties in Yunnan. Kunming: Yunnan Agricultural University; 2011.

- He L, Song YJ, Liu XF, Kang Q, Long CL. Discovering genetic diversity of Changmaogu, a rice landrace, for conservation and rural development. Ital J Agron. 2021. https://doi.org/10.4081/ija.2021.1870.
- 62. Lei T. Reforge Gongmi-the tradition and change of rice culture of Dai people in Yunnan village. Kunming: Yunnan University; 2020.
- Yu XL, Huang TX, Che HZ. Current situation and countermeasures of rice industry development in Dehong Prefecture. Yunnan Agric. 2015;06:52–5.
- Wehi PM, Whaanga H, Roa T. Missing in translation: Maori language and oral tradition in scientific analyses of traditional ecological knowledge (TEK). J R Soc N Z. 2009;39(4):201–4. https://doi.org/10.1080/0301422090 9510580.
- Barthel S, Crumley C, Svedin U. Bio-cultural refugia—safeguarding diversity of practices for food security and biodiversity. Glob Environ Change. 2013;23(5):1142–52. https://doi.org/10.1016/j.gloenvcha.2013.05.001.
- Pieroni A. Bio-cultural diversities: why they matter now. Biology. 2022;11(3):475. https://doi.org/10.3390/biology11030475.
- Cheng Z, Lu XP, Hu X, Fan YX, Luo BS, Mao WH, et al. Research Progress of Folk Taxonomy. Life Sci Res. 2023;27(01):70–9. https://doi.org/10.16605/j. cnki.1007-7847.2022.05.0139.
- Franco FM, Magne K, Hassan NH. Case studies in biocultural diversity from Southeast Asia: traditional ecological calendars, folk medicine and folk names. Berlin: Springer; 2022.
- Hidayati S, Franco FM, Suhaimi A. Folk plant names are condensed forms of traditional knowledge: case study with the Urang Kanekes of Banten, Indonesia. In: Case studies in biocultural diversity from Southeast Asia: traditional ecological calendars, folk medicine and folk names. Springer, Singapore; 2022. pp. 167–225. https://doi.org/10.1007/ 978-981-16-6719-0_7
- Hidayati S, Franco FM, Ghani BAA, Giridharan B, Hassan MZ. Folk fish names are condensed forms of traditional knowledge: case study with the Vaie people of Sarawak, Malaysia. In: Case studies in biocultural diversity from Southeast Asia; 2022. pp. 227–258. https://doi.org/10.1007/ 978-981-16-6719-0_8
- Xue DY. The latest development for implementation of the convention on biological diversity. Biodivers Sci. 2017;25(11):1145–6. https://doi.org/ 10.17520/biods.2017310.
- Liu CH, Wang TY, Chen HC, Ma XD, Jiao CZ, Cui D, et al. Genomic footprints of Kam Sweet Rice domestication indicate possible migration routes of the Dong people in China and provide resources for future rice breeding. Mol Plant. 2023;16(2):415–31. https://doi.org/10.1016/j.molp. 2022.12.020.
- Gesesse CA, Nigir B, Sousa K, Gianfranceschi L, Gallo GR, Poland J, et al. Genomics-driven breeding for local adaptation of durum wheat is enhanced by farmers' traditional knowledge. Proc Natl Acad Sci. 2023;120(14):e2205774119. https://doi.org/10.1073/pnas.2205774119.
- Ren WZ, Hu LL, Guo L, Zhang J, Tang L, Zhang E, et al. Preservation of the genetic diversity of a local common carp in the agricultural heritage rice–fish system. Proc Natl Acad Sci. 2018;115(3):546–54. https://doi.org/ 10.1073/pnas.1709582115.
- Wu ZL, Liu HM, Liu LY. Rubber cultivation and sustainable development in Xishuangbanna, China. Int J Sust Dev World. 2001;8(4):337–45. https:// doi.org/10.1080/13504500109470091.

Publisher's Note

Springer Nature remains neutral with regard to jurisdictional claims in published maps and institutional affiliations.